

LIONGUARD OPPORTUNITIES FUND

FUND DESCRIPTION

The fund has the objective to achieve long-term absolute growth of capital through disciplined investing in small and medium capitalization North American equities. The fund invests on a long/short basis and intends to achieve positive absolute returns with low correlation to equity markets.

RISK & RETURN

Annualized	Cumulative Net	Upside Cap-	Downside Cap-
Net Return	Return	ture Ratio	ture Ratio
9.28%	53.56%	71 %	27%

FUND CODES

LGC 101	Class A (2.0% fee, 1.0% trailer)	Cash accounts
LGC 103	Class F (1.0% fee, fee-based)	Cash accounts
LGC 201	Class A (2.0% fee, 1.0% trailer)	Registered accounts
LGC 203	Class F (1.0% fee, fee-based)	Registered accounts

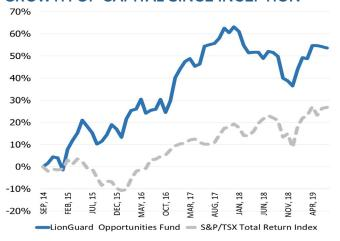
FUND TYPE

- Long/Short Equity
- Fundamental bottom-up stock picking
- Limited exposure to natural resources industries

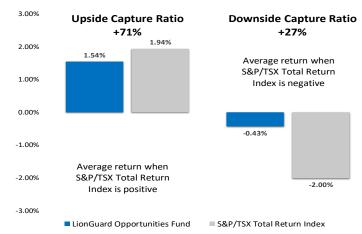
SERVICE PROVIDERS

Prime broker / custodian	TD Securities
Legal counsel	Borden Ladner Gervais
Auditor	PricewaterhouseCoopers
Fund administrator	SGGG Fund Services

GROWTH OF CAPITAL SINCE INCEPTION



UPSIDE VS DOWNSIDE MARKET CAPTURE



FUND PERFORMANCE NET OF ALL FEES

YEAR	JAN	FEB	MAR	APR	MAY	JUN	JUL	AUG	SEP	ост	NOV	DEC	YTD
2019	5.55%	3.59%	-0.24%	3.98%	0.00%	-0.35%	-0.43%						12.54%
2018	-1.34%	-3.90%	-2.13%	0.18%	-0.05%	-1.77%	2.10%	-0.31%	-1.17%	-6.56%	-0.91%	-1.63%	-16.38%
2017	2.94%	2.25%	0.87%	-2.31%	0.68%	5.51%	0.49%	0.28%	1.56%	2.89%	-1.28%	1.66%	16.44%
2016	-3.21%	7.27%	3.15%	0.51%	3.58%	-4.88%	1.09%	0.34%	3.58%	-4.57%	4.21%	8.04%	19.70%
2015	-5.21%	9.44%	3.62%	3.09%	5.03%	-2.26%	-2.53%	-4.36%	1.03%	2.71%	3.96%	-1.60%	12.59%
2014										1.74%	2.69%	-0.47%	3.99%

FUND DETAILS

RRSP & TFSA eligible	Yes for LGC 201 & LGC 203
Lockup	None
Subscription / redemption	Monthly
Qualification	Accredited investors
Fund currency	Canadian dollars
Management fee	Subject to class of units, see above
Profit distribution	20% per annum above high water mark
High water mark	Yes, perpetual no resets
Hurdle rate	3.0% per annum

STATISTICS SINCE INCEPTION

Annualized Alpha vs S&P/TSX Total Return Index	4.24%
Cumulative Alpha vs S&P/TSX Total Return Index	26.76%
Positive Months	59%
Positive Quarters (as of last quarter end)	74%
Beta vs S&P/TSX Total Return Index	0.63
Sharpe Ratio	0.84
Max Drawdown (Since Inception)	-16.38%
Max Drawdown (Six Months Rolling)	-8.74%
Average Net Long Exposure	63%



LIONGUARD OPPORTUNITIES FUND

FUND SNAPSHOT

Long positions	40
Short positions	28
Long exposure	92%
Short exposure	47%
Net long exposure	44%
Long-only allocation - Canada	83%
Long-only allocation - U.S.	17%

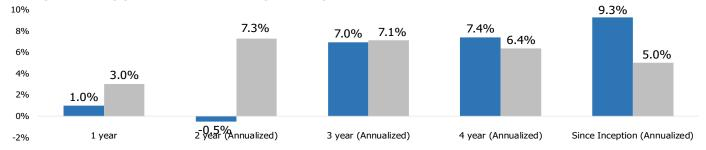
LATEST QUARTERLY COMMENTARY

During the second guarter of 2019, most of our long positions contributed positively to our returns. Our largest contributors from our long book were BSM Technologies (GPS), Heroux-Devtek (HRX), PAR Technoly Corp. (PAR-US) and Altus Group (AIF).

On the flip side, the only negative contributor of note was Exco (XTC).

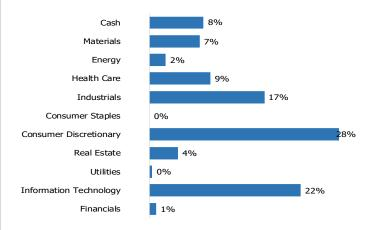
For more detailed commentary, please refer to our Q2-2019 quarterly report, which can be found on our website.

ANNUALIZED COMPARATIVE PERFORMANCE



■ LionGuard Opportunities Fund ■ S&P/TSX Total Return Index

GROSS LONG ONLY SECTOR EXPOSURE



LONG/SHORT STRATEGY

LONG POSITIONS

On the Long side we invest in companies that demonstrate high quality characteristics, fall within our circle of competence and sell at a discount to intrinsic value.

On the short side we look for companies that exhibit traits of systematic under performance which provide and excellent risk management characteristics at the same time.

SHORT POSITIONS

ABOUT LIONGUARD CAPITAL MANAGEMENT

LionGuard Capital Management Inc. ("LionGuard") is a Montréal-based investment management company incorporated under the laws of Canada and registered in the Province of Quebec with the Autorité des Marchés Financiers (AMF), as Portfolio Manager, Investment Fund Manager and Exempt Market Dealer. LionGuard manages assets for institutional investors, endowments, foundations, family offices, fund of funds, investment advisors and select high net worth individuals.

INVESTMENT TEAM

Andrey Omelchak, CFA, CIM, FRM, MSc, CIO & Portfolio Manager Jay Tan, CFA, Investment Officer Colin Lebeau-Mathieu, CFA, Senior Investment Analyst

Karim Meneeim, Senior Investment Analyst & Risk Manager

Jivka Angelova, MSc

514-448-6441

Senior Manager, Operations, Accounting & Compliance jangelova@lionguardcapital.com 514-448-6442

LionGuard Capital Management Inc.

CONTACT INFORMATION Andrey Omelchak, CFA, CIM, FRM, MSc

aomelchak@lionguardcapital.com

President, CEO and Chief Investment Officer

1010 Sherbrooke Street W., Suite 2350 Montréal, QC, CANADA H3A 2R7 lionguard@lionguardcapital.com +1 (844) 448-6442

WWW.LIONGUARDCAPITAL.COM

Disclaimer: This document does not represent an offering of securities in any jurisdiction and is for informational purposes only. The securities described herein are only available to Accredited Investors and Institutional Investors in Canada by private placement in accordance with applicable securities laws. The information disclosed in this summary is incomplete, and is qualified in its entirety by the Offering Memorandum for the LionGuard Opportunities Fund LP and the Trust wrapper as warranted. Fund's returns have been calculated by Fund Administrator, are net of all fees and based on Class S units of the Limited Partnership (with 1.5% base management fee). LionGuard Capital Managment Inc. does not warrant the accuracy of the presented information nor is responsible for any actions taken as a result of this report. Long exposure, short exposure, and net long exposure data maybe adjusted for confirmed Fund inflows and outflows for the subsequent period. The indicated rates of returns are historical returns based on changes in values of applicable class of units and do not take into account sales, redemption, distribution, or optional charges or income taxes payable. LionGuard Opportunities Trust Fund invests its capital into the LionGuard Opportunities Fund LP.